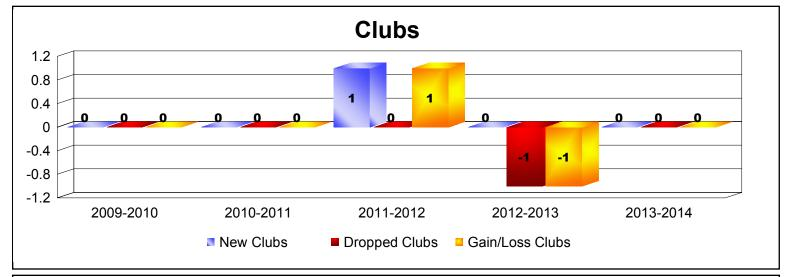
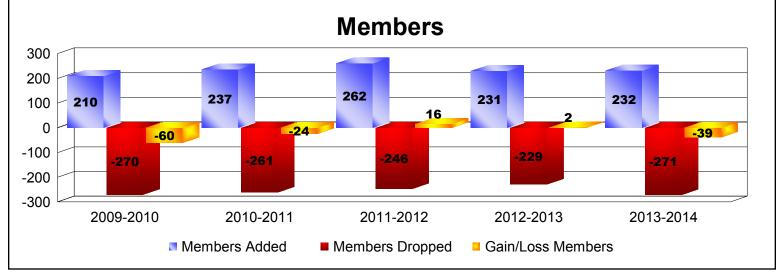
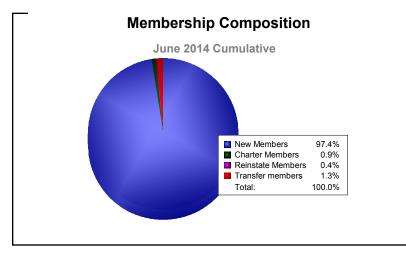
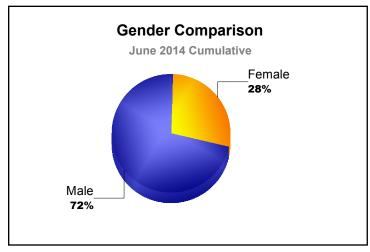
District 106 B As of June 2014 Cumulative

Year	New Clubs	Dropped Clubs	Gain/ Loss Clubs	New Members	Charter Members	Reinstate Members	Transfer Members	Total Member Added	Total Members Dropped	Gain/ Loss Members
2009-2010	0	0	0	203	0	1	6	210	-270	-60
2010-2011	0	0	0	229	0	4	4	237	-261	-24
2011-2012	1	0	1	231	24	2	5	262	-246	16
2012-2013	0	-1	-1	219	1	4	7	231	-229	2
2013-2014	0	0	0	226	2	1	3	232	-271	-39
Average	0	0	0	222	5	2	5	234	-255	-21









MBR0065 Page 1 of 1 9/2/2014 12:29:32PM